



BS6 step 2 compliant*



a world of possibilities

Whether you're on your way to a presentation or a late-night party, make an entry in style with Renault Kwid. A fine blend of aesthetics, smart technology, and sheer comfort makes Kwid a clear winner amongst the rest.



enhanced safety tech

LED digital instrument cluster

floor console mounted AMT dial

high ground clearance of 184 mm 20.32 cm touchscreen mediaNAV

interactive menu 🖑

01. safety

02. design

03. technology

04. comfort

05. engine

06. personalisation


safety by design

Kwid is fully equipped with standard safety features like ABS and EBD with brake assist, seat belt reminder, overspeed alert, and reverse parking sensors to keep you protected at all times.

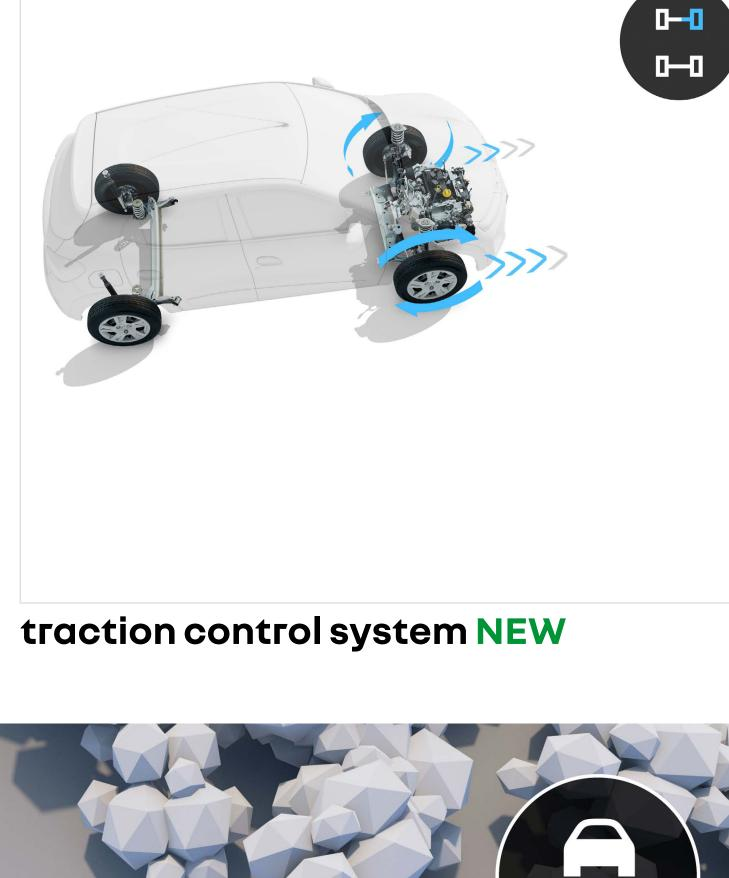


goes beyond the basics. Under the Human First program, Kwid is equipped with the latest safety technologies like hill start assist (HSA), traction control system (TCS), electronic stability program (ESP), and tyre pressure monitoring system (TPMS).

Our vision for your well-being









explore more →

menu ↑

4

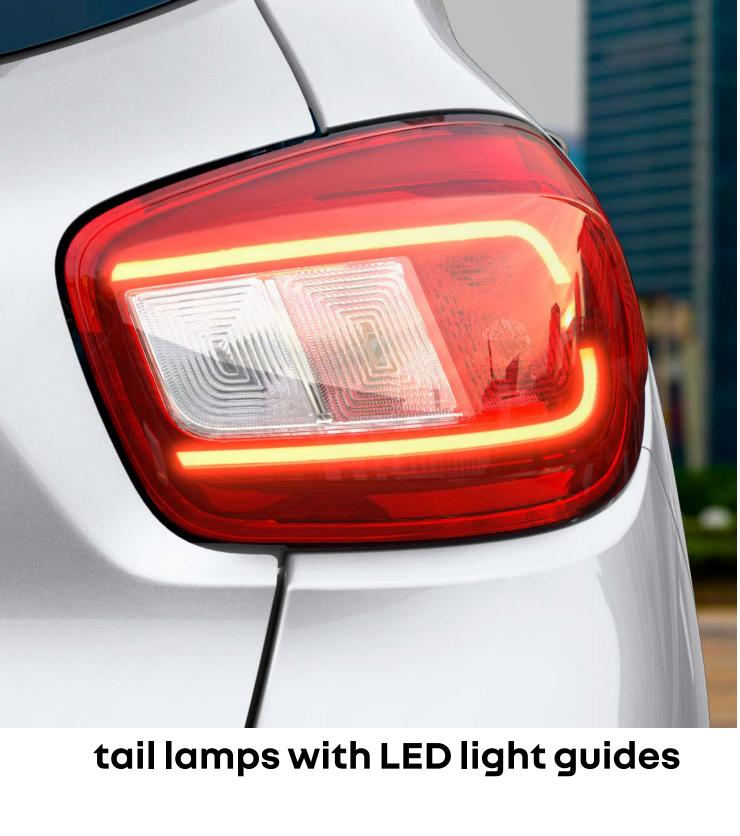
defines pure class

Kwid doesn't flow with the ordinary. Popularised as the style icon of the Renault family, this SUV-inspired hatchback flaunts a chiselled body and sleek styling.



Modern signature lighting, dual tone finish and bold elements further accentuate the stunning profile of Renault Kwid.






dual tone multi-spoke flex wheels

*white accents available in Climber MT and EASY-R versions only

experience virtually →


a new level of convenience

The goal is to make every drive effortless and entertaining for the new generation. And with a line-up of the smartest features in the house, Kwid does just that.

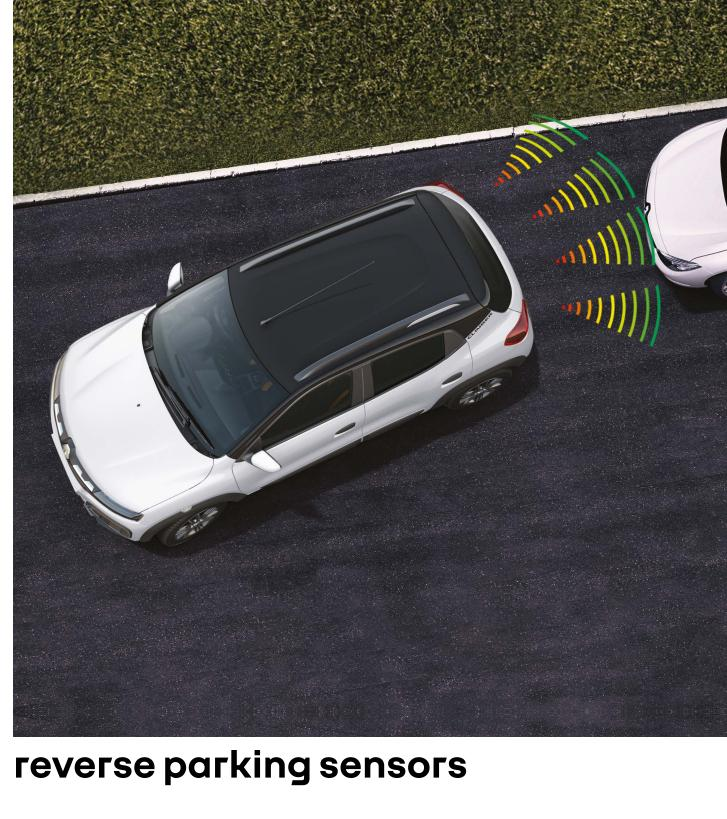


dual tone interiors with day & night adjustable IRVM

Innovation excites us. Bring every drive to life through a 20.32 cm touchscreen mediaNAV (with Android Auto/Apple CarPlay compatibility), a fully digital cluster, and hands-free calling.







6

experience virtually →

menu ↑

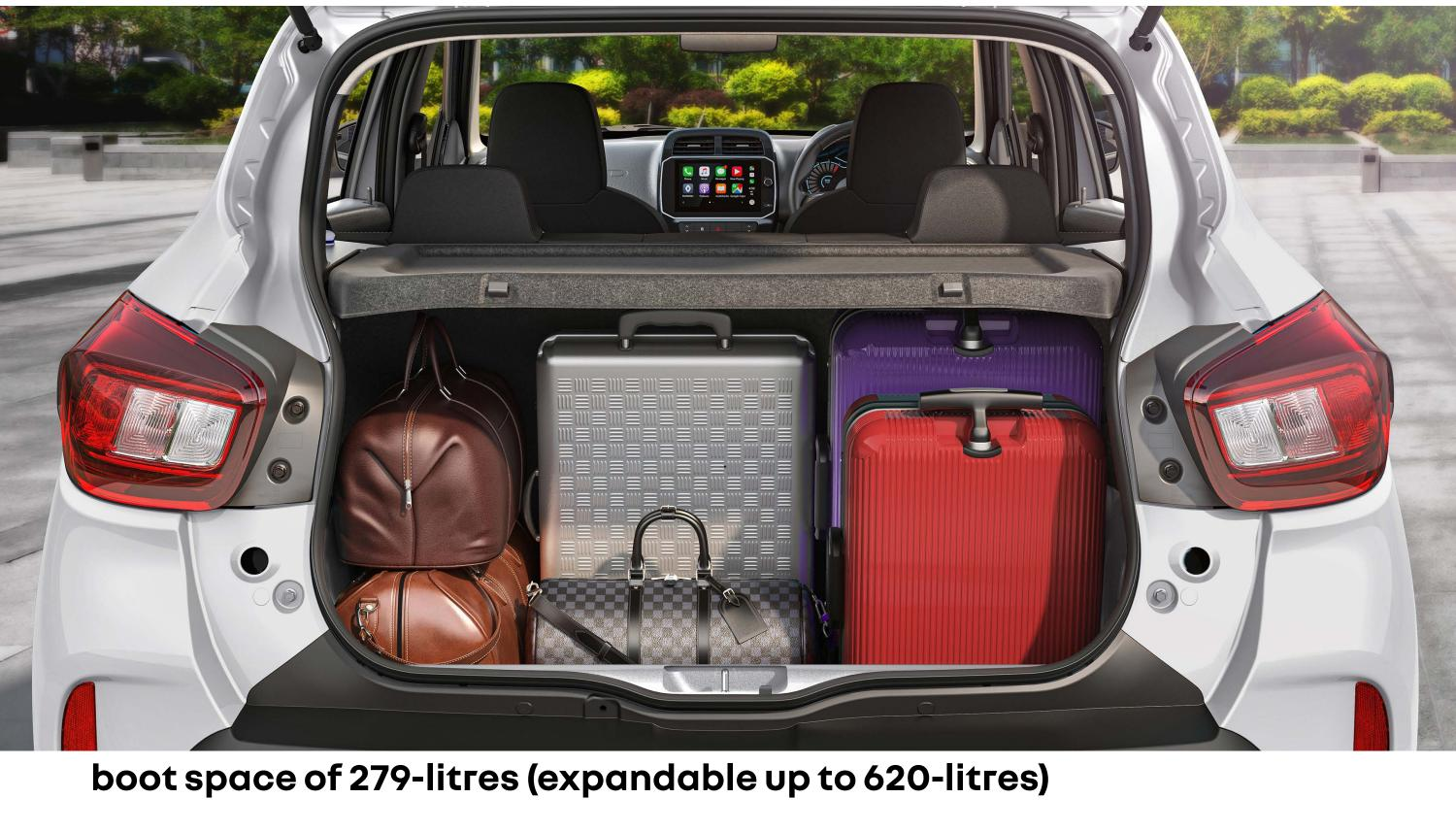
welcome to the great indoors

When it comes to your comfort, Kwid leads by example. Find yourself relaxed in the plush seats of this hatchback, surrounded by impressive features.




ergo smart cabin with metal mustard and white seat upholstery and striped embossing

The generously sized interiors are equipped with electric power steering with audio controls, 4-way adjustable front seats & theatre dimming cabin lights for an inviting ambience.







ontrois 184 mm

experience virtually →

born to perform

The responsive and agile nature of Kwid can take on the urban roads with ease. Its Smart Control efficiency (SCe) technology monitors accurate air-to-fuel ratio to strike a balance between optimum power and lower emissions.



You get a smartly calibrated suspension system and traffic assist function alongside a three-mode AMT dial for seamless drives. All of this, topped with a high-performant 1.0L engine.





book a test drive →

colourpalette


stunning colours with dual tone availability




ice cool white - dual tone




metal mustard - dual tone




fiery red



outback bronze



moonlight silver



zanskar blue

colour variants	RXE single tone	RXL single tone	RXL(O) single tone	RXT single tone	Climber	
					single tone	dualtone
ice cool white	~	~	~	~		~
metal mustard						~
fiery red			~	~		
outback bronze			~	~		
moonlight silver	~	~	~	~	~	
zanskar blue			~	~	~	

book a test drive →

accessories



roof rails Adds to the Kwid's SUV-inspired style.




front chrome grille insert

The right touch of chrome can noticeably elevate the look of your car and make it look more premium.



Dodge the scratches and dents in tight parking spots or bumper-to-bumper traffic with a side cladding.



Modify the finest details of the hatch with durable and attractive 6-spoke alloys.

menu 1

explore more →

key features

RXE (MT)

design

- -stylish graphite grille
- body coloured bumpers
- integrated roof spoiler
- -SUV-styled headlamps ·silver streak LED DRLs
- -front seats: outer valence cover large
- side indicator on wheel arch cladding*
- black wheel hub caps
- -grey melange fabric upholstery
- stylised gear knob
- -gear knob bellow
- black centre fascia
- internally adjustable ORVMs

comfort

- electric power steering
- -rear seats foldable backrest
- -sun visor co-driver lane change indicator

safety & technology

- electronic stability program NEW
- traction control system NEW
- tyre pressure monitoring system NEW driver & passenger airbags
- reverse parking sensors
- driver side seat belt with load limiter &
- pre-tensioner
- engine immobiliser - ABS & EBD with brake assist

- speed sensing auto door locking
- driver & passenger seat belt reminder
- overspeed alert
- rear ELR (emergency locking retractor) seat belts
- rear door child lock
- high mounted stop lamp
- digital tachometer
- on-board trip computer
- LED digital instrument cluster front seats: integrated headrests
- rear seats: integrated neck rests
- emergency wheel
- 2 years corrosion protection

RXL(MT) = RXE+

- comfort
- -air conditioner -pollen filter
- -cabin lights with theatre dimming
- -12V power socket front
- -rear grab handles

safety & technology

 remote keyless entry with central locking

RXL(O)(MT) = RXL+

design

- -stylised door decals
- -full wheel cover sparkling silver
- metal grey fabric upholstery with white stitching
- tail lamps with LED light guides

- safety & technology - single DIN stereo with radio & MP3
- -USB & aux-in ports
- bluetooth for audio streaming &
- hands-free telephone front speakers (×2)
- -antenna

comfort

- 4-speed/5-mode HVAC
- front power windows
- rear parcel shelf intermittent front wiper & auto
- wiping while washing

RXT(MT/EASY-R) = RXL(O)+

design

- -sparkling silver ORVMs with turn indicators **NEW**
- graphite grille with chrome inserts - B-pillar black applique
- -crossway fabric upholstery with red outline
- stylised shiny black gear knob with chrome embellisher & red stitched
- bellow chrome AMT dial surround^^
- piano black centre fascia chrome multimedia surround -central air vents with chrome knobs

· side air vents with chrome surround

chrome HVAC control panel

comfort

- steering mounted audio controls NEW
- fast USB charger
- rear power windows
 - traffic assist mode^^ electrically adjustable ORVMs
 - day & night adjustable IRVM
 - safety & technology

hill start assist NEW^^

- reverse parking camera with guidelines - 20.32 cm touchscreen mediaNAV
- evolution with Apple CarPlay & Android Auto
- push-to-talk (voice recognition) video playback (via USB)
- -roof mic

CLIMBER (MT/EASY-R) WITH WHITE ACCENTS = RXT+

indicators NEW

design

 arching roof rails with white inserts - SUV-styled front & rear skid plates with

white ORVMs with turn

- white inserts door protection cladding -dual tone multi-spoke flex wheels
- Climber insignia on front doors single tone
- -Climber 2D insignia on C-pillar dual tone
- headlamp protector with white accents -chrome inner door handle
- metal mustard and white upholstery with stripped embossing

front door panel white deco

- Climber insignia on front seats
- stylised shiny black gear knob with white embellisher
- -gear knob bellow with white stitching white AMT dial surround^^ · white multimedia surround
- -dual tone option mystery black roof
- with ice cool white body colour
- -dual tone option mystery black roof with metal mustard body colour -chrome parking brake button

-12V power socket - rear

11

comfort

menu 1

^^ EASY-R only.

technical specifications

petrol
engine & transmission
1.0 SCe MT & EASY-R
displacement (cc)
999
number of cylinders
3
number of valves
12
number of gears
5 + 1 (reverse)
transmission type
5-speed manual synchromesh
maximum power output (ps@rpm) 68@5500
91@4250
steering
type
electric power steering
suspension
front
MacPherson strut with lower transverse link
геаг
twist beam suspension with coil spring
brake
front
disc
rear
drum
wheels & tyres
tyre size (mm)
165/70
tyre type
radial tubeless
dimensions & capacities
overall length (mm)
3731
overall width (mm)
1579
overall height (mm)
1474/1490 (with roof rail)*
ground clearance in unladen condition (mm)
fuel tank canacity (litres)
fuel tank capacity (litres) 28
seating capacity

find a dealer →



*overall height with roof rail applicable to Kwid Climber versions only. RXL variant available in ice cool white & moonlight silver only. Climber variant is available in two dual tone colours (ice cool white with mystery black roof & metal mustard with mystery black roof) & two single tone colours (moonlight silver & zanskar blue) only. metal mustard is only available as a dual tone colour. as part of its ongoing product improvement policy, Renault India Pvt. Ltd. reserves the right to modify the specifications, vehicles and accessories described and shown at any time. such modifications are communicated to Renault dealers as quickly as possible. depending on the country of sale, certain versions may differ, and certain equipment may be unavailable (as standard, optional or accessory). please contact your nearest dealer for the latest information. the colours that appear on the website may differ slightly from the actual paint or upholstery colours. all rights are reserved. *BS6 step 2 compliant (as per Gazette of India REGD. NO. D. L.-33004/99 norms)















www.renault.co.in www.renault.co.in Call: 1800 315 4444



locate a dealer →